

City of Deltona 2018 Preliminary Tax Roll

Parcel Count

39,041 Real Property

2,182 Tangible/Cntrl Asd

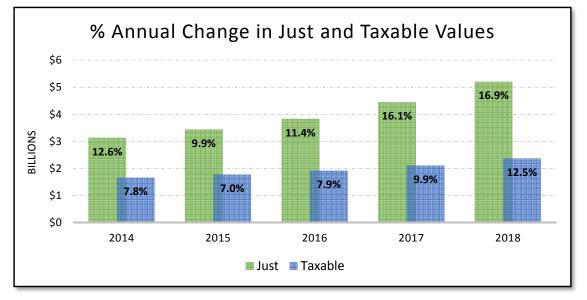
41,223 Total Parcels

Homestead Count


22,924


Net Additions/Deletions

Just **\$39,968,002**Taxable **\$25,512,230**



| Just Value | | \$5,202,504,664 | 100% |
|--|-----------------|-----------------|-------|
| Assessment Differentials | Reduction | | |
| - Save Our Homes Differential (193.155, F.S.) | \$1,236,456,640 | | 23.8% |
| - 10% Non-Homestead Assessment Increase Cap (193.1554, 193.1555, F.S.) | \$231,763,258 | | 4.5% |
| - Agricultural Classification (193.461, F.S.) | \$15,086,357 | | 0.3% |
| - Conservation Lands (193.501, F.S.) | \$0 | | 0.0% |
| Sub Total | \$1,483,306,255 | | 28.5% |
| Assessed Value | | \$3,719,198,409 | 71.5% |
| Exemptions | Reduction | | |
| - \$25,000 Homestead (193.031 (1)(a), F.S.) | \$559,685,207 | | 10.8% |
| - Additional \$25,000 Homestead (193.031 (1)(b), F.S.) | \$404,554,380 | | 7.8% |
| - Additional Homestead Age 65 & older up to \$50,000 (196.075, F.S.) | \$73,162,735 | | 1.4% |
| - Additional Homestead Age 65 & older & 25yr Residence (196.075, F.S.) | \$749,149 | | 0.0% |
| - \$25,000 Tangible Personal Property | \$7,097,322 | | 0.1% |
| - Governmental Property | \$165,986,764 | | 3.2% |
| - Institutional Property | \$77,474,570 | | 1.5% |
| - Others (Widow, Widowers, Disability, Historic, Economic, etc.) | \$59,916,476 | | 1.2% |
| Sub Total | \$1,348,626,603 | | 25.9% |
| Taxable Value | | \$2,370,571,806 | 45.6% |





Source: Larry Bartlett, Volusia County Property Appraiser