

City of Edgewater 2018 Preliminary Tax Roll

Parcel Count

11,198 Real Property

2,023 Tangible/Cntrl Asd

13,221 Total Parcels

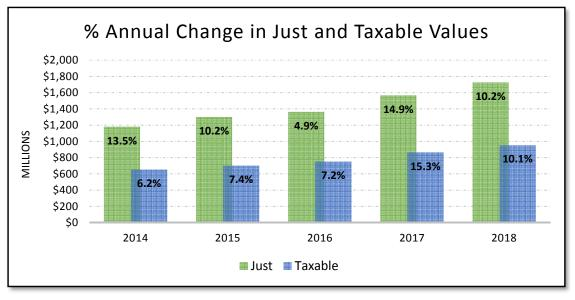
Homestead Count

6,515

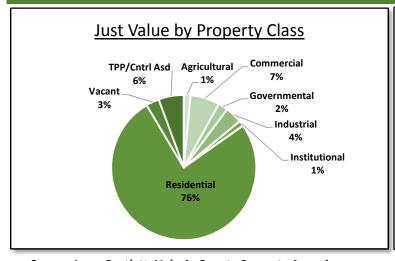
Net Additions/Deletions


Just

\$10,972,363 Taxable \$7,553,774



Just Value		\$1,724,490,094	100%
Assessment Differentials	Reduction		
- Save Our Homes Differential (193.155, F.S.)	\$321,180,000		18.6%
- 10% Non-Homestead Assessment Increase Cap (193.1554, 193.1555, F.S.)	\$36,898,890		2.1%
- Agricultural Classification (193.461, F.S.)	\$24,205,140		1.4%
- Conservation Lands (193.501, F.S.)	\$0		0.0%
Sub Total	\$382,284,030		22.2%
Assessed Value		\$1,342,206,064	77.8%
Exemptions	Reduction		
- \$25,000 Homestead (193.031 (1)(a), F.S.)	\$158,198,199		9.2%
- Additional \$25,000 Homestead (193.031 (1)(b), F.S.)	\$127,839,630		7.4%
- Additional Homestead Age 65 & older up to \$50,000 (196.075, F.S.)	\$20,255,951		1.2%
- Additional Homestead Age 65 & older & 25yr Residence (196.075, F.S.)	\$0		0.0%
- \$25,000 Tangible Personal Property	\$7,162,689		0.4%
- Governmental Property	\$28,094,600		1.6%
- Institutional Property	\$21,748,529		1.3%
- Others (Widow, Widowers, Disability, Historic, Economic, etc.)	\$27,425,839		1.6%
Sub Total	\$390,725,437		22.7%
Taxable Value		\$951,480,627	55.2%





Source: Larry Bartlett, Volusia County Property Appraiser