

Town of Pierson2018 Preliminary Tax Roll

Parcel Count

1,253 Real Property331 Tangible/Cntrl Asd

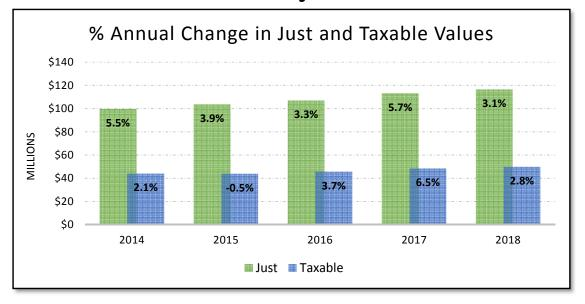
1,584 Total Parcels

Homestead Count


337

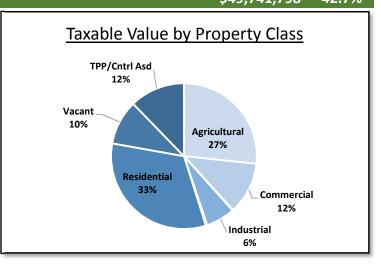
Net Additions/Deletions

Just **\$50,390**Taxable **\$25,906**



Just Value		\$116,482,571	100%
Assessment Differentials	Reduction		
- Save Our Homes Differential (193.155, F.S.)	\$9,073,198		7.8%
- 10% Non-Homestead Assessment Increase Cap (193.1554, 193.1555, F.S.)	\$1,045,694		0.9%
- Agricultural Classification (193.461, F.S.)	\$10,810,148		9.3%
- Conservation Lands (193.501, F.S.)	\$0		0.0%
Sub Total	\$20,929,040		18.0%
Assessed Value		\$95,553,531	82.0%
Exemptions	Reduction		
- \$25,000 Homestead (193.031 (1)(a), F.S.)	\$7,977,281		6.8%
- Additional \$25,000 Homestead (193.031 (1)(b), F.S.)	\$4,641,650		4.0%
- Additional Homestead Age 65 & older up to \$50,000 (196.075, F.S.)	\$1,427,067		1.2%
- Additional Homestead Age 65 & older & 25yr Residence (196.075, F.S.)	\$0		0.0%
- \$25,000 Tangible Personal Property	\$729,661		0.6%
- Governmental Property	\$21,910,357		18.8%
- Institutional Property	\$7,604,914		6.5%
- Others (Widow, Widowers, Disability, Historic, Economic, etc.)	\$1,520,803		1.3%
Sub Total	\$45,811,733		39.3%
Taxable Value		\$49,741,798	42.7%





Source: Larry Bartlett, Volusia County Property Appraiser