

Parcel Count 290,195 Real Property

337,069 Total Parcels

**Homestead Count** 

134,214

**Net Additions/Deletions** 

\$622,072,634

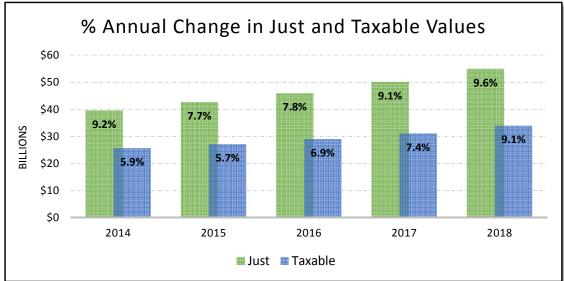
\$509,036,506

Just

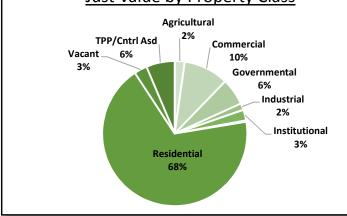
Taxable

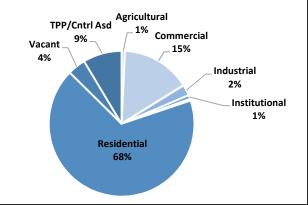
46,874 Tangible/Cntrl Asd

## Volusia Echo 2018 Preliminary Tax Roll



100% Just Value \$54,939,846,335 Assessment Differentials Reduction \$7,178,634,941 - Save Our Homes Differential (193.155, F.S.) 13.1% - 10% Non-Homestead Assessment Increase Cap (193.1554, 193.1555, F.S.) \$1,287,049,184 2.3% - Agricultural Classification (193.461, F.S.) \$790,307,075 1.4% - Conservation Lands (193.501, F.S.) 0.0% \$0 \$9,255,991,200 16.8% Sub Total Assessed Value \$45,683,855,135 83.2% **Exemptions** Reduction - \$25,000 Homestead (193.031 (1)(a), F.S.) \$3,279,653,494 6.0% - Additional \$25,000 Homestead (193.031 (1)(b), F.S.) \$2,674,718,804 4.9% - Additional Homestead Age 65 & older up to \$50,000 (196.075, F.S.) \$468,721,469 0.9% - Additional Homestead Age 65 & older & 25yr Residence (196.075, F.S.) \$22,711,467 0.0% - \$25,000 Tangible Personal Property \$181,671,133 0.3% - Governmental Property \$2,412,755,787 4.4% Institutional Property \$2,239,342,744 4.1% - Others (Widow, Widowers, Disability, Historic, Economic, etc.) \$478,281,341 0.9% Sub Total \$11,757,856,239 21.4% **Taxable Value** \$33,925,998,896 61.8% Just Value by Property Class Taxable Value by Property Class





Source: Larry Bartlett, Volusia County Property Appraiser