

## Volusia Forever 2018 Preliminary Tax Roll

## **Parcel Count**

**290,195** Real Property **46,874** Tangible/Cntrl Asd

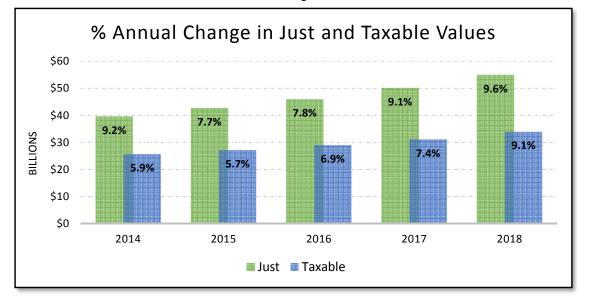
337,069 Total Parcels

## **Homestead Count**

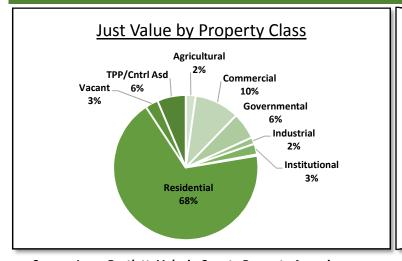
134,214

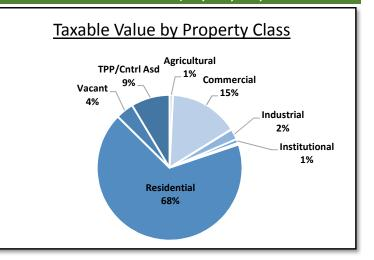
## **Net Additions/Deletions**

Just **\$622,072,634**Taxable **\$509,036,506** 



| Just Value   |                  | \$54,939,846,335 | 100%  |
|--|------------------|------------------|-------|
| Assessment Differentials   | Reduction        |                  |       |
| - Save Our Homes Differential (193.155, F.S.)                          | \$7,178,634,941  |                  | 13.1% |
| - 10% Non-Homestead Assessment Increase Cap (193.1554, 193.1555, F.S.) | \$1,287,049,184  |                  | 2.3%  |
| - Agricultural Classification (193.461, F.S.)                          | \$790,307,075    |                  | 1.4%  |
| - Conservation Lands (193.501, F.S.)                                   | \$0              |                  | 0.0%  |
| Sub Total  | \$9,255,991,200  |                  | 16.8% |
| Assessed Value   |                  | \$45,683,855,135 | 83.2% |
| Exemptions   | Reduction        |                  |       |
| - \$25,000 Homestead (193.031 (1)(a), F.S.)                            | \$3,279,653,494  |                  | 6.0%  |
| - Additional \$25,000 Homestead (193.031 (1)(b), F.S.)                 | \$2,674,718,804  |                  | 4.9%  |
| - Additional Homestead Age 65 & older up to \$50,000 (196.075, F.S.)   | \$468,721,469    |                  | 0.9%  |
| - Additional Homestead Age 65 & older & 25yr Residence (196.075, F.S.) | \$22,711,467     |                  | 0.0%  |
| - \$25,000 Tangible Personal Property                                  | \$181,671,133    |                  | 0.3%  |
| - Governmental Property  | \$2,412,755,787  |                  | 4.4%  |
| - Institutional Property   | \$2,239,342,744  |                  | 4.1%  |
| - Others (Widow, Widowers, Disability, Historic, Economic, etc.)       | \$478,281,341    |                  | 0.9%  |
| Sub Total  | \$11,757,856,239 |                  | 21.4% |
| Taxable Value  |                  | \$33,925,998,896 | 61.8% |





Source: Larry Bartlett, Volusia County Property Appraiser