

# **Ponce Inlet Port Authority**

## 2018 Preliminary Tax Roll

#### **Parcel Count**

**170,751** Real Property **32,919** Tangible/Cntrl Asd

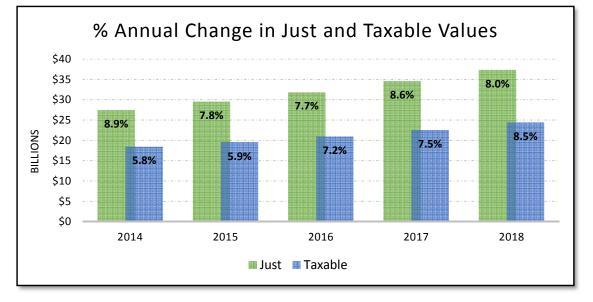
203,670 Total Parcels

### **Homestead Count**

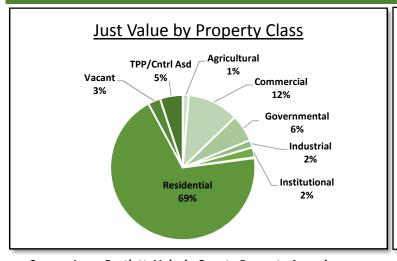
77,906


#### **Net Additions/Deletions**

Just **\$412,775,571**Taxable **\$348,593,379** 



Just Value		\$37,347,578,727	100%
Assessment Differentials	Reduction		
- Save Our Homes Differential (193.155, F.S.)	\$4,270,176,068		11.4%
- 10% Non-Homestead Assessment Increase Cap (193.1554, 193.1555, F.S.)	\$786,367,355		2.1%
- Agricultural Classification (193.461, F.S.)	\$369,593,932		1.0%
- Conservation Lands (193.501, F.S.)	\$0		0.0%
Sub Total	\$5,426,137,355		14.5%
Assessed Value		\$31,921,441,372	85.5%
Exemptions	Reduction		
- \$25,000 Homestead (193.031 (1)(a), F.S.)	\$1,905,076,073		5.1%
- Additional \$25,000 Homestead (193.031 (1)(b), F.S.)	\$1,635,318,797		4.4%
- Additional Homestead Age 65 & older up to \$50,000 (196.075, F.S.)	\$297,634,817		0.8%
- Additional Homestead Age 65 & older & 25yr Residence (196.075, F.S.)	\$15,960,768		0.0%
- \$25,000 Tangible Personal Property	\$132,804,155		0.4%
- Governmental Property	\$1,536,164,494		4.1%
- Institutional Property	\$1,663,680,955		4.5%
- Others (Widow, Widowers, Disability, Historic, Economic, etc.)	\$303,225,576		0.8%
Sub Total	\$7,489,865,635		20.1%
Taxable Value		\$24 431 575 737	65.4%





Source: Larry Bartlett, Volusia County Property Appraiser